




# MOVEMIA





























MOVEMIA Cardio Series

TR1000 | Treadmill

EC1000 | Crosstrainer

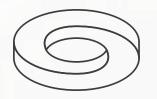
BU1000 | Upright Bike

BR1000 | Recumbent Bike

RW1000 | Rower







## MOVEMIA

CARDIO SERIES

3R1000

#### Recumbent bike.

There is not any other feelink like seating in the BR1000, adjust the seat with a single hand and start exercising while you enjoy all the multimedia content in a 19" screen.

## W100

#### Rower.

It is the most iconic cardio exercise, and rowing in the RW1000 is a supierior experience; let your customers feel the power of a smooth and effective rowing.



### Treadmill.

The TR1000 treadmill will stimulate all of your customer's senses, either of those who prefer walking or those who are running enthusiasts.

## 11000

### Upright bike.

Bikes are still one of the most used machines in fitness facilities. Its comfort, together with a universal exercise as cycling, make them mandatory in any gym.

## C1000

### Crosstrainer.

It is the soul and spirit of any cardio area. Customers are always willing to give them a try, and it is suitable for any user profile; from hardcore fitness users to those who train in a casual way.









### MOVEMIA COMES TO THE WORLD WITH THE AIM OF DESIGNING THE NEW ERA OF FITNESS EQUIPMENT.

MOVEMIA brings a landscape where movement, connectivity and design join forces in order to create unique experiences in sports and health environments.

BH Fitness has merged functionality and design like never before. Club members live in a connected world and the gym becomes a new extension of their lives, in which they want to be as informed and updated as outside.

MOVEMIA is the perfect solution for those members to find fun and entertainment.

MOVEMIA will be the core tool of your customer's loyalty policies. 50% of users go work out, while the other 50% just seek social life. MOVEMIA's technology will fulfill all of their needs.



### A NEW LOOK TOWARDS THE FUTURE

The MOVEMIA family has been designed around a global concept: the improvement of fitness machines in sports centres and to offer the highest features and comfort to users. With a coherent design througut the whole range and the best materials and details, MOVEMIA is detined to be a quality step forward in cardio equipments.



The upper tray has been designed for the user's comfort: two bottleholders for different bottle sizes and a practical support for personal belongings.

capacitive touchscreen is available for all of

the treadmill.

#### THE BEST

### **FINSHES**

Three high end materials configure the design and personality of MOVEMIA. Functionality, endurance and aesthetics merge into organic and modern shapes that will grant any cardio area its own ambiance.

#### STEEL

3mm steel with multi-layered coating treatment.

#### ABS

ABS with car painting treatment.

#### POLYURETHANE

An enduring material which gives a flawless finish.









### TR1000 | TREADMILL

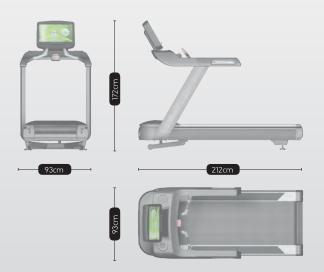
The TR1000 exhales luxury. The finest details are combined with a feeling of extreme safety when jumping into the machine.

New features such as the 3% decline, the joystick adjustment system or the movement sensors that indicate the machine use place this treadmill as one of the top alternatives in the market.





**JOYSTICK.** Unique control system of speed and incline with ergonomic handles in joystick position.



	TREADMILL
	TR1000
Height (cm)	172
Width (cm)	94
Length (cm)	212
Weight (Kg)	220
Speed	1-26 Km/h
Motor	6.0CV
Incline	-3% - 16%
Running surface	160x58cm
Reinforced structure (3mm)	Yes
Max. user weight (kg)	190
Easy Toolbar	Yes
HST Phenolic resin board	Yes
Heartrate sensors in the handlebar	Yes
Wireless heratrate measuring	Yes
Emergency stop system	Yes
Usage indicator	LED
Bottleholder	2x
Transport wheels	Yes
Adjustable supports	Yes
Non-slippery profiles	Yes

OPTIONS OF

### CONSOLES



	SmartFocus	LED
Screen	21" 4K	LED
Customizable screen	Yes	No
USB	Yes	Yes
Connectivity (TV, internet, etc.)	Yes	No
RFID access	Yes	No
Central Station	Yes	No
Compatible with management software	Yes	No




**LED INDICATORS.** Know if the machine is being used at a glance.

## **DECLINE.** The TR1000 treadmill includes a 3% decline.







### EC1000 | CROSSTRAINER

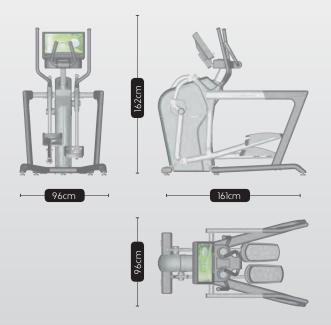
It is the soul and spirit of any cardio area. Customers are always willing to give them a try, and it is suitable for any user profile; from hardcore fitness users to those who train in a casual way.

Due to its adaptative ergonomics the machine offers all its potential of training and fun to any client. It includes a new handlebar system and an oversized cockpit to improve the access.





**MATERIAL.** Steel meets polyurethane, creating areas of high visual impact.



	CENTRAL DRIVE CROSSTRAINER
	EC1000
Height (cm)	162
Width (cm)	96
Length (cm)	161
Weight (Kg)	155
Transmission	Poly-V belt
Stride length	52cm
Distance between pedals	20cm
Double movement	Yes
Rear V-Shape Stability System	Yes
Max. user weight (kg)	190
Quick Trail Controls	Yes
Oversized pedals	Yes
Heartrate sensors in the handlebar	Yes
Wireless heratrate measuring	Yes
Double handlebar	Yes
Bottleholder	2x
Transport wheels	Yes
Adjustable supports	Yes
Reinforced structure (3mm)	Yes

OPTIONS OF

### CONSOLES





	SmartFocus	LED
Screen	19" 4K	LED
Customizable screen	Yes	No
USB	Yes	Yes
Connectivity (TV, internet, etc.)	Yes	No
RFID access	Yes	No
Central Station	Yes	No
Compatible with management software	Yes	No



**STABILITY**. The V-shape of its lower frame makes it the most stable crosstrainer of its range. A feature that will keep safe even the most hardcore users.

**CONSOLE.** Full HD 19" 4K screen with connectivity and TV, that will delight each and every user.








### BU1000 | UPRIGHT BIKE

Bikes are still one of the most used machines in fitness facilities. Its comfort, together with a universal exercise as cycling, make them mandatory in any gym.

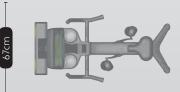
The completely new design will increase the visual impact of the equipment in the facility. Organic shapes and matt textures create a machine as impacting as efficient.





**OPEN ACCESS.** LThe BU1000 has been designed with all users in mind. Thus, its open frame design allows a full access even for people with reduced mobility.





	UPRIGHT BIKE
	BU1000
Height (cm)	166
Width (cm)	67
Length (cm)	144
Weight (Kg)	77
Transmission	Poly-V belt
Resistance system	Electromagnetic
Generatorenerador	Genesia III
Rear V-Shape Stability System	Yes
Max. user weight (kg)	190
Adjustable gel saddle	Yes
Non-slippery pedals	Yes
Heartrate sensors in the handlebar	Yes
Wireless heratrate measuring	Yes
Ergonomic handlebar	Yes
Open access	Yes
Bottleholder	2x
Transport wheels	Yes
Adjustable supports	Yes
Reinforced structure (3mm)	Yes

### OPTIONS OF

### **CONSOLES**



	SmartFocus	LED
Screen	19" 4K	LED
Customizable screen	Yes	No
USB	Yes	Yes
Connectivity (TV, internet, etc.)	Yes	No
RFID access	Yes	No
Central Station	Yes	No
Compatible with management software	Yes	No



**REAR V-SHAPE Stability system.** The rear support, V-shaped and with PU material, give a high end look to the machine, together with a great stability.

**TRAY.** An upper space is offered to improve the user's comfort, for he will be able to place his personal belongings and keep them under control.








### BR1000 | RECUMBENT BIKE

Allow your users to take a seat in the most comfortable recumbent bike in the market. The comfort during the workout reaches the next level with its back area studied design and the open frame that will grant an easy access to people with mobility problems.

Its design is light in its shape but solid in its materials, and it will give your facility the look you have always desired.

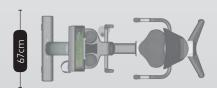




**SEAT ADJUSTMENT.** The ergonomic seat has an adjustment system with IGUS bushings, simple and precise. It will ensure a smooth and frictionless adjustment, improving the mechanism durability.








	RECUMBENT BIKE
	BR1000
Height (cm)	150
Width (cm)	67
Length (cm)	166
Weight (Kg)	97
Transmission	Correa Poly-V
Resistance system	Electromagnético
Generatorenerador	Genesia III
Rear V-Shape Stability System	Yes
Max. user weight (kg)	Yes
Peso máximo de usuario (kg)	190
Quick Trail Controls	Yes
Non-slippery pedals	Yes
Heartrate sensors in the handlebar	Yes
Wireless heratrate measuring	Yes
Ergonomic transpirable backrest	Yes
Bottleholder	2x
Transport wheels	Yes
Adjustable supports	Yes
Reinforced structure (3mm)	Yes

### OPTIONS OF

### **CONSOLES**




	SmartFocus	LED
Screen	19" 4K	LED
Customizable screen	Yes	No
USB	Yes	Yes
Connectivity (TV, internet, etc.)	Yes	No
RFID access	Yes	No
Central Station	Yes	No
Compatible with management software	Yes	No



**QUICK TRAIL CONTROLS.** Integrated controls in the handlebar that allow users to change parameters without changing the position.

**ERGONOMIC SEAT.** Its careful design ensures a proper position during the exercise. It also improves the user's comfort.







### RW1000 | **ROWER**

There is no exercise routine that does not mention rowing as a warm-up or for a long cardio session.

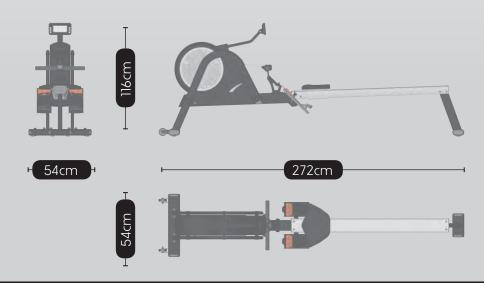
BH Fitness has developed a completely new rower, with a brand new design and special features thet will improve efficiency in every workout. This self-generated rower includes a system of oscillating pedals that simulate with precision the rowing exercise.





**ADJUSTABLE PEDALS.** The oscillating pedals system allows a perfect simulation of actual rowing.

	ROWER
	RW1000
Height (cm)	116
Width (cm)	54
Length (cm)	272
Weight (Kg)	60,1
Transmission	Poly-V belt
Resistance system	Electromagnetic+Air
Self-generated	Yes
Reinforced structure	Yes
Max. user weight (kg)	180
Quick Trail Controls	Yes
Oscillating pedals	Yes
Rotating console	Yes
HIIT programs	Yes
Heartrate sensors in the handlebar	Yes
Wireless heratrate measuring	Yes
Resistance levels	20
Transport wheels	Yes
Adjustable supports	Yes





**SELF-GENERATED.** Thanks to its powerful batteries that are charged with the exercise, the RW1000 does not need electricity.

**QUICK TRAIL CONTROLS.** Controls are integrated in the handlebar, so that the user can change resistance without stopping. It also includes a tablet/smartphone holder.

**ROBUSTNESS AND DESIGN.** The modern design is combined with a reinforced structure that ensures the stability.





## CONNECTED

MOVEMIA machines have been designed to grant a full connectivity inside the fitness facility.

With a huge set of customization options, management systems integration and the exclusive tools offered by BH Fitness, managers will have an absolute control of what is happening inside their business.







